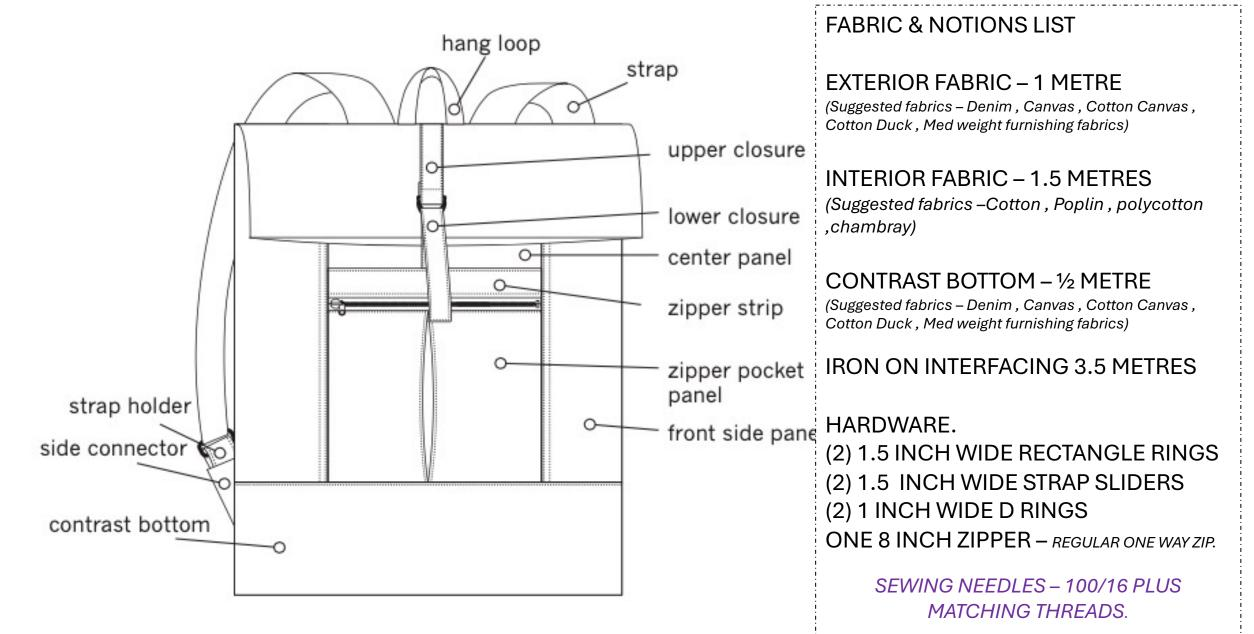
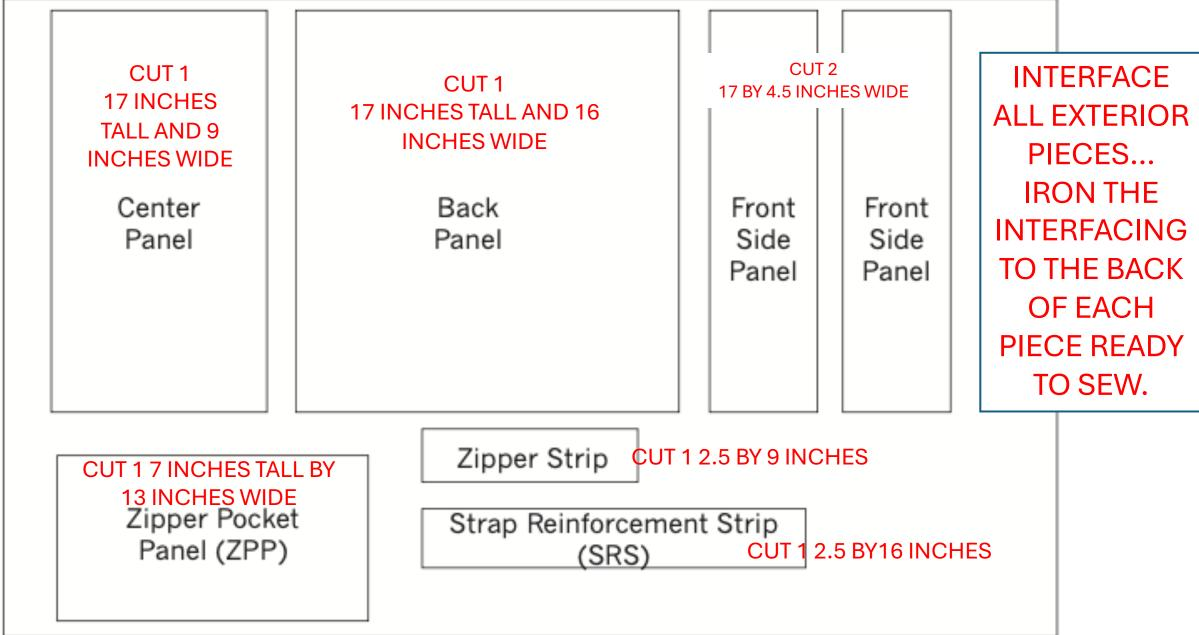
THE RANGE BACKPACK CUTTING PACK

Hi there ! On the next few pages are some cutting guides for the backpack,

please make sure to cut your pieces BEFORE this course and bring with you on the first class . ALL PIECES ARE IN INCHES.

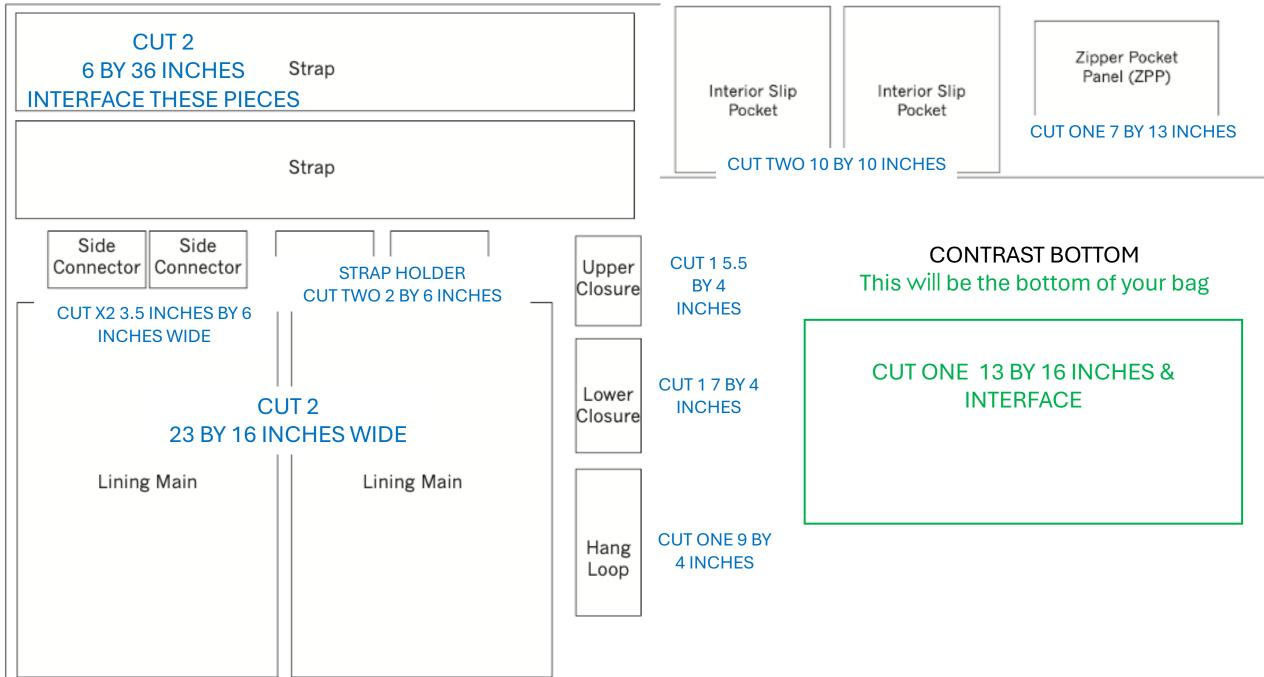


Exterior Fabric: This will be the outside of your bag



SELVAGE

Lining Fabric: This will be the INSIDE of your bag / STRAPS



RANGE BACKPACK	RANGE BACKPACK	RANGE BACKPACK	RANGE BACKPACK
Center Panel	Back Panel	Front Side Panel	Zipper Pocket Panel
 17" tall x 9" wide (1) Exterior Fabric (1) Medium-Weight Fusible Interfacing 	 17" tall x 16" wide (1) Exterior Fabric (1) Medium-Weight Fusible Interfacing 	17" tall x 4 ½" wide ☐ (2) Exterior Fabric ☐ (2) Medium-Weight Fusible Interfacing	7" tall x 13" wide (1) Exterior Fabric (1) Lining Fabric (1) Fusible Woven Interfacing
RANGE BACKPACK	RANGE BACKPACK	RANGE BACKPACK	RANGE BACKPACK
Zipper Strip	Strap Reinforcement Strip	Contrast Bottom	Upper Closure
2 ¼" tall x 9" wide (1) Exterior Fabric (1) Fusible Woven Interfacing	2 ½" tall x 16" wide	 13" tall x 16" wide (1) Contrast Bottom Fabric (1) Medium-Weight Fusible Interfacing 	5 ½" tall x 4" wide (1) Lining Fabric
RANGE BACKPACK	RANGE BACKPACK	RANGE BACKPACK	RANGE BACKPACK
Lower Closure	Strap Holders	Strap	Side Connector
7" tall x 4" wide (1) Lining Fabric	2" tall x 6" wide (2) Lining Fabric	6" tall x 36" wide (2) Lining Fabric (4) Fusible Woven Interfacing	3 ½" tall x 6" wide (2) Lining Fabric
RANGE BACKPACK	RANGE BACKPACK	RANGE BACKPACK	
Hang Loop	Lining Main	Interior Slip Pocket	
9" tall x 4" wide (1) Lining Fabric	23" tall x 16" wide (2) Lining Fabric	10" tall x 10" wide (2) Lining Fabric	
		*	

CUTTING LABELS USE THESE TO ORGANIZE YOUR PIECES